

MAY/JUNE 1983 Volume 34, No. 5





AFS' SPECIAL **SUMMER OFFER:**

Free gift certificate with every order over \$30. for fencing equipment except scoring apparatus and books.

OFFER BEGINS ON JUNE 1, 1983 AND ENDS ON AUGUST 31, 1983.

Summer Special valid only on prepaid orders recieved by 8/31/83. Discounts based on school and club prices only.

SPECIAL OFFER valid only with cash, cashiers checks, money orders or travelers checks.

AMOUNT OF ORDER

SUMMER SPECIAL

\$ 10.00 - \$ 30.00
\$ 30.01 - \$100.00

free AFS poster

\$100 01 \$250.00

free AFS poster, gift certificate for 10% of order free AFS poster, gift certificate for 15% of order

OVER - \$250.01

free AFS poster, gift certificate for 20% of order

SPECIAL OFFER valid only with MASTERCARD and VISA.

\$ 10.00 - \$ 30.00

\$ 30.01-\$100.00

\$100.01 \$250.00 OVER - \$250.01

free AFS poster

free AFS poster & gift certificate for 5% of order free AFS poster & gift certificate for 10% of order free AFS poster & gift certificate for 15% of order



American

Official publication of the United States Fencing Assn. Inc.

Postmaster: Send all returns and changes of address to: USFA, 1750 East Boulder St., Colorado Springs, CO 80909.

> Second Class Postage paid at Berkeley, CA 94704 and at additional mailing offices

©1978 Amateur Fencers League of America, Inc. Dedicated to the memory of IOSE R. deCAPRILES, 1912-1969 MIGUEL A. deCAPRILES, 1906-1981

Editor: Mary T. Huddleson Art Director: Diane King

Business Manager: Anne Whiting

Policy Board: Michel A. Mamlouk, Ralph Goldstein, (Editor Emeritus), William Latzko, Eleanor Turney, Dwight Chew, Mary Huddle-

Send all contributions and correspondence to:

AMERICAN FENCING

2201 Bywood Drive Oakland, CA 94602

USFA President: Michel A. Mamlouk

USFA Secretary: Eleanor Turney, 601 Curtis

St., Albany, CA 94706

Published bi-monthly. Subscription for non-members of the USFA is \$7.50 in the U.S. and \$9.00 elsewhere. Opinions expressed in signed articles do not necessarily reflect the view of American Fencing or the USFA.

CONTRIBUTORS PLEASE NOTE. Articles, results of competitions, letters to the Editor, photos and cartoons are cordially solicited. All manuscripts must be typewritten, double spaced, on one side of the paper only, with wide borders. Photos should be matte finish and with a complete caption. Unsolicited manuscripts cannot be returned unless submitted with a stamped self addressed envelope. No anonymous articles accepted.

DEADLINE FOR ISSUES

22.12.22.		
Issue Date	Closing Date	Mailing Date
	For Copy	
IUL/AUG	JUN 10	AUG :
SEPT/OCT	AUG 10	OCT :
NOV/DEC	OCT 10	DEC :

Table of Con

May/June 1983

Editorial
Letters to the Editor
National News: Sports Medicia
Steve Sobel, Travelin' Time,
U-20 World Team
Collegiate News: Fifty Years at
Haverford, Schmitter Collec
86th IFA Championships,
Ivy League, NE Women's IF NW Intercollegiate
North American Circuit Resul
The Helene Mayer, Chicago
Governor-General, Mardi G
Dynamics, Cherry Blossoms
Csiszar
USFA Circuit Point Standings
Maintenance of Electrical Equi
Part III
by Dan DeChaine
More Results
China, The "Sleeper"
by John Lillback
Sports Injuries, A Conservativ
Part II, by Rob Handelman
J
Why I Like Fencing by Brad Dowling and John Kno
Weight Training, A Reveiw
by Ron Miller
A Training Tip
by Rudy Volkman
Technical Talks
by Joe Byrnes

ON THE COV

Larry Newman at the Pentathlon Photo by Sean Mulcahy.

We have received several queries as to why we were so late in delivery of our last (March/April) issue. It was, as usual, held out two weeks beyond the deadline in order to include the results of the National Junior Olympic Championships. This threw our printer and mailer off schedule, with the consequence that another week or two was consumed. We are sorry for the delay, but we are glad that you noticed it.

In planning ahead for deadlines and schedules, we point out to all aspiring office seekers that, according to the proposed changes in our By-Laws, the Nominating Committee (elected at the June Annual Membership meeting in San Francisco) must file its nominations by December 15, additional nominations must be filed by April 1. (There goes our March/April deadline out the window again!)

It is enlightening to browse through old copies of *American Fencing*. There are many gems and some real dillies to be found there. Bearing in mind our present problems, one frequently gets the feeling of *deja vu*, but one is also made aware that progress **has** been made on several fronts. As examples, we cite the successes of the National Junior Olympic Championships, the point selection system for our national and Olympic teams, the National Circuit events, and, more recently, the establishment of a professional staff for the USFA in Colorado Springs.

The above programs and operations were all suggested, outlined, hammered out, and criticized, and fiddled with for some time before their adoption, but their essential worth has been proven. They will doubtless be criticized and fiddled with some more, but we applaud those whose long term efforts led to their acceptance and adoption.

Now, about our editorial policy:

"Recently, at a major competition, we were approached by a reader of *American Fencing* and roundly rebuked for a photograph and caption which we had printed. The reader felt that we had taken unwise editorial license in publishing this photo and that some bad effects might result from this. We had to admit that he had a good point. He might not have been entirely correct (in our opinion) but he certainly had thought about the question. It would have been a good idea to let the rest of our readers know how he felt. So we asked him to write us a letter to the editor.

The reaction? Horror! What, me write a letter

to the editor? And he swiftly retreated to a neutral corner.

We were really disappointed. Here we have tried, as well as we could, to open our pages to all the members of the League for the free expression of their views and found that, somehow, facing a blank sheet of paper seemed to stifle a good idea.

Don't let this happen to you! If you read or don't read something in our magazine that you have an opinion about, get out that paper and pen and let us and the rest of your fellow fencers know." (from American Fencing, Editorial, Mayljune, 1972)

Right on! Let's continue to hear from you.

— MTH





Get this beautiful limited edition "Olympic Glory" Poster and a free copy of the Olympian Magazine. Send your tax deductible donation of \$20 or more to:

"OLYMPIC GLORY" United States Olympic Committee Colorado Springs, CO 80950



A Public Service Message brought to you by this publication and the U.S. Olympic Committee.

LETTERS TO THE EDITOR

Gentlemen

RE: AMERICAN FENCING, Jan/Feb '83, pp. 16 and 17.

Maintenance of Electrical Equipment.
GREAT! Many thanks. This is very useful.

— John H. Wollerton

Jules Campos

The book *Fencing* by Jules Campos was reviewed by Ralph Goldstein. I knew M. Campos from his teaching days at Salle Santelli during the early nineteen fifties when it met at the Henry Hudson Hotel on West 57th Street, New York City.

It happens that the author lives in Scarsdale, NY. as do I. After some months of intermittent phone calls, I finally reached M. Campos. We had a delightful conversation of remembrance about the "old" days, when Peter Miejer was a seventy-two year old epeeist impaling younger fencers with his point in line, Joe deCapriles was fencing on another strip with Norman Lewis, and George Worth was being whisked through a lesson with Maestro Santelli.

I arranged to purchase Fencing from Jules. What a book! I would rave about this book for fencers. If you think you have discovered secrets about fencing no one else knows, read this book and meet your secret in print. This book is a must for your collection and an inspiration for all teachers.

- Neil J. Lazar

Bed And Breakfast

Ask anyone — it was definitely a positive experience! Even though we couldn't guarantee poached eggs or homemade blueberry muffins EVERY morning for breakfast, we did provide comfortable accomodations, excellent meals, and good company for many fencers attending the January, 1983, D'Asaro Foil in San Jose, California.

Families of our junior fencers adopted out of town fencers for the week end and satisfied every possible whim. For \$15.00 per night a fencer was housed, fed, and trans-

ported. Although only breafas included, in most cases fence packed lunches, were wined an given bedtime snacks.

Other than a few no-shows a flights, our fund raiser ran Fencers preferred to donate the a junior fencing program instel local Holiday Inn. Approxamate raised. This represented finan electrical equipment for San fencers who went to the J.O.'s

"Adopting a fencer" is an enfor parents of junior fencers to fable about sending youngsters from home to fence in major r.

I'd like to thank all of the fi opened their homes to strang week end. Also, a big thanks "strangers" who became frier for taking a chance on us. Any to better the program for next let us know.

- Sherr

Maestro Lajos Csiszar, age 80, tei Micahnik, age 6.



NATIONAL NEWS

Sports Medicine On Drugs

The USOC Sports Medicine Council has announced three basic conceptual premises concerning drug problems in sports:

- 1) It is unethical in sport to turn to artificial aids in the pursuit of excellence and unethical in medicine to administer drugs where there is no clinical benefit to justify the risks involved.
- 2) Any chemical or drug that is sufficiently potent to alter the body's system has the potential of being harmful.
- 3) An athlete's attention to, if not reliance on, drugs diverts his/her attention from many aspects of an effective training program that would produce reliable optimal performance.

The council futher announced, as one of its basic premises for action, that "Drug problems in sport should be categorized for action purposes into five respective contexts: (1) drug use in the attempt to increase performance; (2) injudicious clinical use of prescription drugs; (3) recreational use of drugs; (4) drug dependency; and (5) sale and distribution of illegal drugs. Each has its own perspective; to confuse one with the other is counter-productive in designing effective drug abuse programs."

(from Sports Mediscope, Nov. Dec., 1982)

Biomechanical Analysis

BIOMECHANICAL ANALYSIS of fencers was conducted during a training and data collecting session at the JFK Medical Center in N.J. Utilizing a light source placed at the wrist during a lunge and advance lunge, motions of the wrist were tracked and comparisons made of the two movements. Vertical jump height was also measured via a light source placed at the hip. This research, along with other on-

going research on vision, etc., should help our fencers at the 1984 and future Olymnics

(from Sports Mediscope, Jan.-Feb., 1983)

Steven Sobel

Steve Sobel, Secretary to the USOC and Counsel to the USFA, has been appointed Deputy Chef de Mission of the U.S. team to the Pan American Games, which will be held August 20 - September 3 in Caracas, Venezuela.

Change in Date

The South West Section Junior Olympic camp dates have been changed from July 18-22 to August 8-12. All interested Juniors please note. For further information, contact David Ladyman, 8028 Gessner Drive, Austin, TX 78753.

Travelin' Time

Our top fencers will have a busy time this summer, competing in major competitions which serve as tune-ups for the '84 Olympics.

We have already sent a complete team to the World Under-20 Championships (March 31 to April 4) in Budapest, Hungary. Our senior fencers have spent several weeks in Europe this spring competing in World Cup "A" events.

The U.S. National Championships (June 4 to 11) in San Francisco are only the beginning of another series. The U.S. Olympic Committee hosts the National Sports Festival in Colorado Springs, with fencing scheduled June 24 through 26. Eighty fencers (16 seniors and 4 juniors per weapon) will compete.

Those fencers selected for the Pan American Games according to the national point system will have a training camp from June 19 to June 30 in Colorado Springs.

The World University Games team will fly directly to Edmonton, Canada, from Colorado Springs for the July 1 opening ceremonies. Fencing goes on there from July 2 to July 10.

Members of the Pan American Games team depart from Miami for Caracas, Venezuela, on August 11; the fencing events are scheduled for August 15 through August 23.

All of the above will have cadres to accompany them: managers, coaches, armourers, even "chefs de mission" in some cases.

To one and all we wish you the best of luck!

AN AD IN AMERICAN FENCING REACHES FENCERS THROUGH-OUT THE COUNTRY. WRITE US FOR RATES TODAY!

OUR UNDER-20 WORLD CHAMPIONSHIPS

Women's Foil: Andrea Metk

Caity Bilodea Lisa Piazza

Men's Foil Wilbur Whee

Stefan Kogle Mark Griffin

Epee: Steve Trevor

James Pitt Bentley Stor

Sabre: Michael Loft

Russell Wills Michael D'A:

Cadre: Nancy Sabas

Chief of M Ed Richards,

Coach G. Kolombat Coach

Dave Micahi Armourer

PRIEUR SPORTS

PARIS



TWO CENTURIES OF EXPERIENT AT YOUR SERVICE

DISTRIBUTORS

American Fencers Supply 1180 Folsom St. San Francisco, CA 94103 Zivkovic Modern Fencing Eq 77 Arnold Ro Wellesley Hills, 0218

Southern California Fencers Equipment 5335 Santa Monica Blvd., Hollywood, Calif. 900

FOUNDED IN 1788

OLDEST MANUFACTURER OF FENCING EQUIPMENT IN THE WORLD

COLLEGIATE NEWS_

50 Years of Fencing

The 50th anniversary of fencing at Haverford College, Pennsylvania, was celebrated on January 29, 1983, in the Alumni Field House. Haverford's "Varsity Letter" (Dec. 1982) celebrated also the 50 years of teaching fencing there by Henri Gordon. His father-in-law, Robert Grasson, and brother-in-law coached at Yale, and his wife, Harriet, did the same for 25 years at Bryn Mawr. Henri Gordon still instructs even the novice fencers at Haverford

Schmitter Collection

"The University Library," bulletin of Michigan State University Libraries, has announced that Prof. Charles Schmitter, for 45 years the fencing coach at MSU, has donated his outstanding collection of books on fencing to the MSU libraries. The collection of 600 titles is to be housed in the Special Collection Division.

Of particular interest to practising fencers who want to know about the development of style are the 1568 edition of Achille Marozzo's *Arte dell'Armi*, which is devoted to the cut and slash technique; and Camillo Agrippa's 1568 edition of *Trattado di Scienza d'Arme*, which championed the use of the point. The jewel of the collection is the 1763 folio edition of Domencio Angelo's *L'Ecole des Armes*.''

An exhibit of a selection of works from the Smitter Collection is scheduled for April-May 1983 in the Library's main lobby display cases at MSU in East Lansing.

86th I.F.A. Championships

by Vincent Surdi

-Supervisor of Fencing Officials

Eastern College Athletic Conference

The University of Pennsylvania, coached by David Micahnik, won its fourth consecutive three-weapon title at the 86th I.F.A. Championships at Cornell University, March 5-6. Penn has now won the three-

weapon title seven times in the last eight years, and its four consecutive victories tie N.Y.U's record in that category.

Penn also won the epee team and sabre team championships, the latter for the fifth consecutive occasion, tying Columbia's record.

Princeton University, coached by Michel Sebastiani in his first year there, won the foil team championship.

Doug Powell, a Penn sophomore who was second last year on the barrage, this time won the sabre individual title. Stephen Trevor, a Penn freshman, won the epee individual title with an undefeated record in the final.

Russell Holtz, an M.I.T. junior and its #2 foilsman, provided the suprise of the meet by capturing the foil individual title. To do so, he vanquished his teammate, Oscar Estell, the 1981 I.F.A. champion as well as Paul Schmidt, of Princeton, the defending I.F.A. champion. Schmidt finished third, Estell seventh.

Special mention should be made of Richard Blum, captain of Pennsylvania, whose undefeated record in the team round for the fourth straight year led Penn to both the sabre and three-weapon champion-

Lucille Conte, daughter of George Cointe, presents the Conte Memorial Trophy for Sportsmanship to David Merner, Harvard foilsman, and Tai Park, Columbia sabreur.



ships. Blum is only the third fencer in I.F.A. history to be a member of four championships sabre teams; a record he shares with Thomas Losonczy and Brian Smith, both of Columbia. Blum is also the first fencer ever to be a member of four championship three-weapon teams. Finally, he shares the distinction of being a member of eight championship teams with Arthur Tauber, of New York University, who fenced all three weapons from 1940 to 1942.

The George L. Cointe Sportsmanship Award will be shared between David Merner, of Harvard, and Tai Park, of Columbia.

Ralph M. Goldstein, the captain of the 1960 U.S. Olympic Team and old friend of the I.F.A., was the first recipient of a new award honoring presidents of jury for their contributions to the association.

The I.F.A., founded in 1894, is the oldest intercollegiate fencing championship and is the model on which all others are based. A history of the organization is currently being prepared by Jeffrey R. Tishman, with publication expected this fall.

The 87th I.F.A. Championships will be at M.I.T. on, March 3-4, 1984.

RESULTS

IFA INDIVIDUAL CHAMPIONSHIPS

Foil:

- 1. Russell Holtz, MIT (6-2)
- 2. Donald Steinberg, Princeton (5-3, +9)
- Paul Schmidt, Princeton (5-3, +6, 26tr)
 Valery Rayzman, Colombia (5-3, +6, 27tr)
- 5. Demetrios Valsamis, NYU (4-4, 0)
- 6. David Merner, Harvard (4-4, -4)
- 7. Oscar Estell, MIT (4-4, -5)
- 8. Viktor Altschul, Colombia (3-5)
- 9. Ashton Thorogood, Pennsylvania (0-8)

Epee:

- Stephen Trevor, Pennsylvania (9-0)
- 2. Stefan Cook, St. John's (6-2)
- 3. John Leung, Pennsylvania (5-3, +7)
- 4T. Brian Lee, Princeton (5-3, +2, 29tr)
- 4T. James Pitt, Colombia (5-3, +2, 28tr)
- 6. Tony Teelucksingh, Penn. (3-5)
- 7. Michael Quattro, Cornell (2-6, -3)
- 8. John Rodriguez, NYU (2-6, -16)
- 9. David Humphreys, MIT (0-8)

Sabre:

- 1. Douglas Powell, Penn. (6-2)
- 2. David Heyman, Harvard (5-3, +8)
- 3. Russell Wilson, Colombia (5-3, +1)
- 4. Yiu Wai Cheung, Princeton (4-4, +7)
- David Donadio, Penn. (4-4, +1)
 Richard Blum, Penn. (4-4, -6)
- 7. Erik Reuter, Navy (3-5, -1)
- 8. Tai Park, Colombia (3-5, -8)
- 9. Walter Klein, Yale (2-6)

I.F.A.Three-Weapon Results

School	3-Weapon
	67
Pennsylvania	
Columbia	60
Harvard	55
Princeton	52
M.I.T.	50
Yale	45
Cornell	42
Navv	39
St. John's	37
N.Y.U.	34
C.C.N.Y	14

FOIL TEAM 1. Princeton EPEE TEAM 1. Pennsylvania 2. Cornell SABRE TEAM 1. Pennsylvania 2. Columbia THREE-WEAPON TEAM 1. Pennsylvania 2. Columbia

Ivy League Final Standings

Мє	en	Wc
Pennsylvania	5-0 (7-2)	Pennsylvania
Columbia	4-1 (12-2)	Cornell
Princeton	3-2 (8-3)	Yale
Harvard	2-3 (9-4)	Barnard
Cornell	1-4 (6-4)	Harvard
Yale	0-5 (4-6)	


New England Wome IFA Championships

March 13, 1983 Junior Var. Results: Team (12) 1. Yale 1. MIT 2. RIC 2. Yale 3. Harvard 3. Harvard 4. Wellesley 4. Brandeis 5. Brandeis 5. Wellesley 6. Brown 6. RIC Individual Individual 1. L. McLaug 1. Y. Chang, MIT 2. L. Stein, H 2. D. Mendley, Yale 3. V. Fuchs, Harvard 3. C. Bagt, Ya 4. K. Simmor 4. J. Yanowitz, MIT 5. K. King, R 5. I. Liebschutz, Yale 6. ML. Pickel 6. N. Facher, Brandeis

AN AD IN
AMERICAN FENCIN
REACHES FENCER
THROUGHOUT THE CO
WRITE US FOR RAT
TODAY!

(continue

AT THE 1983 HELENE MAYER




Mitchell of Canada (left) vs. Hanisch of West Germany. (Photo by Kathy Aanestad).

Lisa Piazza hooks up her team-mate. (AF staff photo).



Cornelia Hanisch, Club Offenbach, West Germany.



RESULTS

NORTH AME

The Helene Mayer

Two time world champion (1977 and 1981) and World Cup leader in 1982 in women's foil fencing, Cornelia Hanisch made a flying visit to San Francisco and the College of San Mateo to participate in the 29th annual Helene Mayer International tournament on March 12 and 13.

Hanisch teaches school in Offenbach, West Germany, and belongs to the same fencing club there as the famous Helene for whom the tournament is named. The appearance of one of today's premiere women fencers caused quite a stir at the meet and everyone from the lowest unclassified to national champion was anxious to fence her. "Connie," as she is known, lost two bouts in the course of the two-day meet, individual and team, and proved to be a gracious guest as well as a tough competitor.

Jana Angelakis sprained her ankle and had to withdraw before the final elimination of eight. The Canadians made a strong showing (results are listed below) and Vinnie Bradford's 3rd place was the USA.

The 4-woman team event is one. The top-seeded 5 US wome to fence in the "USA #1" team, a other foreign team with as ma anyone can composite with any that. This year, Hanisch composite "USA #2" team and Canaronly its usual strong #1 team, USA #1 last year, but a strong so (RA). Which made for som matches. There were team yell gratulations at the end of each maie Hanisch was particularly into her team's yell, which she wro take home with her;

"US Two is on fire, Take our advice And do retire!"

RESULTS: (68 entries)

KESCEIS. (00 entries)	
1. C. Hanisch, W. Germany	6. T. Hur.
2. L. LeBlanc. Canada	7. J. Ellinį
3. V. Bradford, USMP	8. H. Cor.
4. M. Philion, Canada	9. J. Ang€
5. C. Bilodeau, MIT	10. S. Mo

1983 Helene Mayer Teams: USA#1: Waples, Handelman, Ellingson, Monplaisir: CANADA: Wisl Poirier, Steiner, Philion; USA#2: Hanisch, Metkus, Piazza, Miller.



11. R. Botengan, CSUN	18. C. Wishart, Canada
12. J. Poirier, Canada	19. C. McClellen, TCFC
13. S. Steiner, Canada	20. A. Metkus, Yale
 C. Handelman, Halb. 	21. J. Starks-F., Csis.
15. I. Maskal, Santelli	22. D. Waples, Auriol
M. Madon, LAAC	23. E. Cheris, Cheyen.
17. M. Miller, Mori	24. A.F. Miller, Penn St.

Team Results (8 teams)

(1st) USA #1 (Bradford, Ellingson, Waples, Monplaisir, Handelman) def. 9-4 (2nd) CANADA (Philion, Poirier, Cormier, Steiner, Wishart).

(3rd) USA #2 (Hanisch, Metkus, A.F. Miller, Piazza) def. 9-2 (4th) R.A. Canada (LeBlanc, Dufour, Mitchell, Coliati). (5th) Auriol, (6th) Auriol Composite, (7th) Cheyenne, (8th) Hal-

Chicagoland Men's Foil

(88 entries)

(
 G. Massialas, D'Asaro 	13. P. Burchard, D'Asaro
2. P. Lewison, NYFC	14. L. Siegel, NYFC
M. Smith, Atlanta FC	15. E. McNamara, NYAC
P. Gerard, Auriol	16. P. Posner, Colum.
J. Tichacek, NYFC	17. J. Bukantz, NYFC
L. Rochleau, Can.	18. M. McCahev, NYFC
H. Hambarzumian, LFC	19. E. Wright, Santelli
8. G. Nonomura, LFC	20. F. Fox, Mori
9. J. Biebel, GLFA	21. D. Orlikow, Can.
E. Rosenberg, NYFC	22. W. Bischoff, GLFA
P. Mathis, Santelli	23. J. Powers, NYAC

Governor-General Sabre

24. D. Rainford, NYFC

Canada (48 entries)

12, S. Gross, Capitol

1. J.M. Banos, Can.	13. M. Sullivan, NYAC
2. P. Reilly, NYAC	14. W. Goering,
3. P. Westbrook, NYFA	15. W. Balk, Can.
4. J.P. Banos, Can.	16. Y. Bergeron, Can.
S. Lekach, NYAC	17. B. Keane, NYAC
6. S. Mormando, NYFC	18. F. Nagorney, Kadar
7. M. Lavoie, Can.	19. P. Ott, Can.
8. E. House, NYAC	20. D. Anthony
9. P. Friedberg, NYAC	21. C. McCraw, Sebast.
0. G. Gonzales-R. NYAC	22. G. Rodriguez
 J. Glucksman, NYFC 	23. J. Berson
2. C. Marcil, Can.	G. Bartos, NYAC

General Dynamics Epee

(84 entries)

11. W. Steegmueller, Germ.

12. C. Michaels, USMPT

(O'T CHILLES)	
 R. Marx, Auriol 	13. P. Schifrin, D'Asaro
R. Stull, USMPT	14. L. Siegel, NYFC
P. Pesthy, NYAC	15. D. Wells, Veysey
J.M. Chouinard, Can.	16. S. Trevor, Penn.
5. A. Cote, Can.	17. W. Gelnaw, 49'ers
6. L. Shelley, Orsi	18. I. Varadi, Mori
7. G. Masin, NYAC	19. J. Moreau, USMPT
T. Glass, Sebast.	20. H. Cain, Stanford
D. Perreault, Can.	21. M. Hynes, S.Cal.
R. Nieman, USMPT	22. R. Frenson, NYAC

24. K. Lee, Borracho

23. T. Eckersdorff, USMPT

Cherry Blossom Open Epee (97 entries)

 S. Trevor, Penn St. 	P. Pesthy, NYAC
2. R. Neiman, USMPT	14. L. Siegel, NYFC
3. G. Masin, NYAC	15. A. Bombale, Cuba
4. D. Portello, Cuba	R. Marx, Auriol
P. Merencio, Cuba	17. M. Sodi, NYAC
6. L. Shelley, Orsi	18. C. Michaels, USMPT
7. T. Glass, Sebast.	J. Melcher, NYFC
8. I. Dorruty, Cuba	20. H. Farley, Dargie
9. A. Nussa, Cuba	21. L. Morch, NYFC
A. Franklin, Cuba	22. W. Landers, DCFC
 P. Schifrin, D'Asaro 	23. G. McMullen, DCFC
R. Frenson, NYAC	24. G. Pena, PRico

Cherry Blossom Open Men's Foil (104 entries)

1	(101 0/11/100)
(104 entries)	
 A. Garcia, Cuba 	13. P. Gerard, Auriol
2. M. Marx, Auriol	14. S. Gross, Unatt.
3. M. Smith, Atlanta	15. P. Lewison, NYFC
G. Massialas, D'Asaro	L. Siegel, NYFC
J. Tichacek, NYFC	17. D. Valsamis, NYAC
6. M. McCahey, NYFC	18. E. Kaihatsu, GrLFC
7. E. Wright, Santelli	19. M. Gross, Atlanta
8. J. Biebel, GrLFC	20. E. McNamara, NYAC
9. J. Bukantz, NYFC	J. Bonacorda, NYAC
10. E. Ballinger, Sant.	22. J. Rodrigues, PRico
 P. Matthes, Sant. 	23. D. Comas, FCFC
G. Nonomura, Lettm.	24. P. Bennett, NYFC

Mardi Gras Sabre (68 entries)

	COO CILLIES)
1. P. Westbrook, NYFC	13. F. Nagorny, Kadar
2. P. Reilly, NYAC	14. S. Blum, NYFC
3. S. Lekach, NYAC	15. S. Mormando, NYFC
4. M. Sullivan, NYAC	P. Friedberg, NYAC
B. Keane, NYAC	17. P. Potopowicz, NYFC
6. G. Gonzales-R. NYAC	18. R. Wilson, Columbia
7. E. House, NYAC	19. G. Chiang, Halberstadt
8. J. Glucksman, NYFC	20. M.Benedek, UFC
9. G. Bartos, NYAC	21. H. Cash, Stanford
0. A.Orban, NYAC	22. B. Reed, San Jose St.
1. J. Friedberg, UNC	23. D. Anthony, UFC
2. M. Lofton, NYFC	24. J. Berson, UFC
	* * * * * * * * * * * * * * * * * * * *

Csiszar Wom	en's Foil
 E. Cheris, Cheyenne 	13. C. Bilodeaux, MIT
J. Angelakis, Penn. St.	14. S. Monplaisir, Hunter
D. Waples, Auriol	N. Murray, Csiszar
 A. Metkus, Yale 	16. T. Burton, Barnard
R. Botengan, Mori	17. C. Handelman, Halbers
V. Bradford, USMPT	18. T. Hurley, Sabastiani
A. Miller, Penn St.	19. H. Valkavich, S. Escr.
H. Konecny, NYFC	20. E. Grompone, Unatt.
I. Maskal, Santelli	21. D. Mendley, Yale
M. Miller, Mori	22. J. Camiener, Alcazar
 C. Wishart, Canada 	23. S. Moraites, NYFC
C. McClellan, TCFC	24. M. Madon, Unatt.

CIRCUIT POINT STAND

May 1, 1983

Men's Foil		Men's Sabre	
 Michael Marx 	294	 Peter Westbrook 	34
Gregory Massialas	290	2. Phil Reilly	30
Mark Smith	268	Stan Lekach	27
Jack Tchacek	240	Steve Mormando	24
Heik Hambarzumian	228	Edgar House	24
Pascal Gerard	220	Michael Sullivan	23
Joseph Biebel	212	Joel Glucksman	20
8. Michael McCahey	209	8. George Gonzales-R.	20
9. Peter Lewison	196	9. Paul Friedberg	18
Jeffrey Bukantz	184	10. George Bartos	16
11. George Nonomura	176	11. Steve Blum	16
Peter Burchard	136	12. Brian Keane	14
13. Philip Mathis	130	J. Frieberg	11
14. Lewis Siegel	108	14. Frank Nagorney	10
Demetrios Valsamis	102	Michael Loften	10
Ed Wright	98	Alex Orban	9
17. Ed McNamara	94	17. C. McCraw	8
18. P. Bennett	90	18. P. Potopowicz	8
19. S. Gross	86	19. Don Anthony	6
20. James Bonacorda	82	20T. Gordon Chiang	4
21. William Gelnaw	60	20T. J. Fazekas	4
22T. E. Rosenberg	56	22. H. Cash	4
22T. Ed Ballenger	56	23. William Goering	3
23. Ed Kaihatsu	54	24T. D. Koser	3
24T. James Powers	42	24T. W. Balk	3
24T. Wilbur Wheeler	42	Ma-/- E	
Women's Foil		Men's Epee 1. George Masin	28
		2. Steve Trevor	25
Jana Angelakis Vincent Bradford	284		
2. Vincent Bradford	264	3. Lee Shelley	24
 Vincent Bradford Joy Ellingson 	264 256	 Lee Shelley Robert Nieman 	24 23
 Vincent Bradford Joy Ellingson Andres Metkus 	264 256 220	 Lee Shelley Robert Nieman Paul Pesthy 	24 23: 22
 Vincent Bradford Joy Ellingson Andres Metkus Margo Miller 	264 256 220 200	 Lee Shelley Robert Nieman Paul Pesthy Tim Glass 	24 23 22 20
 Vincent Bradford Joy Ellingson Andres Metkus Margo Miller Caty Bilodeaux 	264 256 220 200 196	 Lee Shelley Robert Nieman Paul Pesthy Tim Glass Holt Farley 	24 23 22 20 20
 Vincent Bradford Joy Ellingson Andres Metkus Margo Miller Caty Bilodeaux Debra Waples 	264 256 220 200 196 188	 Lee Shelley Robert Nieman Paul Pesthy Tim Glass Holt Farley Peter Schifrin 	24 23: 22 20 20 18
 Vincent Bradford Joy Ellingson Andres Metkus Margo Miller Caty Bilodeaux Debra Waples Sharon Monplaisir 	264 256 220 200 196 188 182	 Lee Shelley Robert Nieman Paul Pesthy Tim Glass Holt Farley Peter Schifrin Robert Marx 	24: 23: 22: 20: 20: 18: 16:
 Vincent Bradford Joy Ellingson Andres Metkus Margo Miller Caty Bilodeaux Debra Waples Sharon Monplaisir Connie Handelman 	264 256 220 200 196 188 182 174	 Lee Shelley Robert Nieman Paul Pesthy Tim Glass Holt Farley Peter Schifrin Robert Marx Lewis Seigel 	24: 23: 22: 20: 20: 18: 16: 14:
 Vincent Bradford Joy Ellingson Andres Metkus Margo Miller Caty Bilodeaux Debra Waples Sharon Monplaisir Connie Handelman Elaine Cheris 	264 256 220 200 196 188 182 174 158	 Lee Shelley Robert Nieman Paul Pesthy Tim Glass Holt Farley Peter Schifrin Robert Marx Lewis Seigel Charles Michaels 	24 23: 22: 20: 20: 18: 16: 14: 11:
 Vincent Bradford Joy Ellingson Andres Metkus Margo Miller Caty Bilodeaux Debra Waples Sharon Monplaisir Connie Handelman Elaine Cheris Anne Miller 	264 256 220 200 196 188 182 174 158 156	 Lee Shelley Robert Nieman Paul Pesthy Tim Glass Holt Farley Peter Schifrin Robert Marx Lewis Seigel Charles Michaels John Moreau 	24 23: 22: 20: 20: 18: 16: 14: 11:
 Vincent Bradford Joy Ellingson Andres Metkus Margo Miller Caty Bilodeaux Debra Waples Sharon Monplaisir Connie Handelman Elaine Cheris Anne Miller Ilona Maskal 	264 256 220 200 196 188 182 174 158 156	 Lee Shelley Robert Nieman Paul Pesthy Tim Glass Holt Farley Peter Schifrin Robert Marx Lewis Seigel Charles Michaels John Moreau Robert Hurley 	24 23. 22 20. 20. 18. 16. 14. 11. 11.
 Vincent Bradford Joy Ellingson Andres Metkus Margo Miller Caty Bilodeaux Debra Waples Sharon Monplaisir Connie Handelman Elaine Cheris Anne Miller Ilona Maskal Tracy Hurley 	264 256 220 200 196 188 182 174 158 156 152	 Lee Shelley Robert Nieman Paul Pesthy Tim Glass Holt Farley Peter Schifrin Robert Marx Lewis Seigel Charles Michaels John Moreau Robert Hurley Robert Frenson 	24 23 22 20 20 18 16 14 11 11 11
 Vincent Bradford Joy Ellingson Andres Metkus Margo Miller Caty Bilodeaux Debra Waples Sharon Monplaisir Connie Handelman Elaine Cheris Anne Miller Ilona Maskal Tracy Hurley Ruth Botengan 	264 256 220 200 196 188 182 174 158 156 152 140	 Lee Shelley Robert Nieman Paul Pesthy Tim Glass Holt Farley Peter Schifrin Robert Marx Lewis Seigel Charles Michaels John Moreau Robert Hurley Robert Frenson Robert Stull 	24 23: 22: 20: 18: 16: 14: 11: 11: 10: 9:
 Vincent Bradford Joy Ellingson Andres Metkus Margo Miller Caty Bilodeaux Debra Waples Sharon Monplaisir Connie Handelman Elaine Cheris Anne Miller Ilona Maskal Tracy Hurley Ruth Botengan Hope Konecny 	264 256 220 200 196 188 182 174 158 156 152 140 132 120	 Lee Shelley Robert Nieman Paul Pesthy Tim Glass Holt Farley Peter Schifrin Robert Marx Lewis Seigel Charles Michaels John Moreau Robert Hurley Robert Frenson Robert Stull T. Eckersdorff 	24 23: 22: 20: 18: 16: 14: 11: 11: 10: 9: 6:
 Vincent Bradford Joy Ellingson Andres Metkus Margo Miller Caty Bilodeaux Debra Waples Sharon Monplaisir Connie Handelman Elaine Cheris Anne Miller Ilona Maskal Tracy Hurley Ruth Botengan Hope Konecny Jenette Starks-F. 	264 256 220 200 196 188 182 174 158 156 152 140 132 120 96	3. Lee Shelley 4. Robert Nieman 5. Paul Pesthy 6. Tim Glass 7. Holt Farley 8. Peter Schifrin 9. Robert Marx 10. Lewis Seigel 11. Charles Michaels 12. John Moreau 13. Robert Hurley 14. Robert Frenson 15. Robert Stull 16. T. Eckersdorff 17. W. Landers	24 23: 22: 20: 20: 18: 16: 11: 11: 10: 9: 6: 6:
2. Vincent Bradford 3. Joy Ellingson 4. Andres Metkus 5. Margo Miller 6. Caty Bilodeaux 7. Debra Waples 8. Sharon Monplaisir 9. Connie Handelman 10. Elaine Cheris 11. Anne Miller 12. Ilona Maskal 13. Tracy Hurley 14. Ruth Botengan 15. Hope Konecny 16. Jenette Starks-F. 17. Cathy McClellan	264 256 220 200 196 188 182 174 158 156 152 140 132 120 96 94	3. Lee Shelley 4. Robert Nieman 5. Paul Pesthy 6. Tim Glass 7. Holt Farley 8. Peter Schifrin 9. Robert Marx 10. Lewis Seigel 11. Charles Michaels 12. John Moreau 13. Robert Hurley 14. Robert Frenson 15. Robert Stull 16. T. Eckersdorff 17. W. Landers 18. William Gelnaw	24 23. 22. 20. 20. 18. 16. 14. 11. 11. 10. 91. 60. 60. 5.
2. Vincent Bradford 3. Joy Ellingson 4. Andres Metkus 5. Margo Miller 6. Caty Bilodeaux 7. Debra Waples 8. Sharon Monplaisir 9. Connie Handelman 10. Elaine Cheris 11. Anne Miller 12. Ilona Maskal 13. Tracy Hurley 14. Ruth Botengan 15. Hope Konecny 16. Jenette Starks-F. 17. Cathy McClellan 18. Tracy Burton	264 256 220 200 196 188 182 174 158 156 152 140 132 120 96 94 90	3. Lee Shelley 4. Robert Nieman 5. Paul Pesthy 6. Tim Glass 7. Holt Farley 8. Peter Schifrin 9. Robert Marx 10. Lewis Seigel 11. Charles Michaels 12. John Moreau 13. Robert Hurley 14. Robert Frenson 15. Robert Stull 16. T. Eckersdorff 17. W. Landers 18. William Gelnaw 19. Harvey Cain	24 23: 22: 20: 20: 18: 16: 14: 11: 11: 10: 9: 6: 6: 6: 5: 5:
2. Vincent Bradford 3. Joy Ellingson 4. Andres Metkus 5. Margo Miller 6. Caty Bilodeaux 7. Debra Waples 8. Sharon Monplaisir 9. Connie Handelman 10. Elaine Cheris 11. Anne Miller 12. Ilona Maskal 13. Tracy Hurley 14. Ruth Botengan 15. Hope Konecny 16. Jenette Starks-F. 17. Cathy McClellan 18. Tracy Burton 19. Michelle Madon	264 256 220 200 196 188 182 174 158 156 152 140 132 120 96 94 90 74	3. Lee Shelley 4. Robert Nieman 5. Paul Pesthy 6. Tim Glass 7. Holt Farley 8. Peter Schifrin 9. Robert Marx 10. Lewis Seigel 11. Charles Michaels 12. John Moreau 13. Robert Hurley 14. Robert Frenson 15. Robert Stull 16. T. Eckersdorff 17. W. Landers 18. William Gelnaw 19. Harvey Cain 20. Arnold Messing	24 23: 22: 20: 20: 18: 16: 14: 11: 11: 10: 9: 6: 6: 6: 5: 5: 5:
2. Vincent Bradford 3. Joy Ellingson 4. Andres Metkus 5. Margo Miller 6. Caty Bilodeaux 7. Debra Waples 8. Sharon Monplaisir 9. Connie Handelman 10. Elaine Cheris 11. Anne Miller 12. Ilona Maskal 13. Tracy Hurley 14. Ruth Botengan 15. Hope Konecny 16. Jenette Starks-F. 17. Cathy McClellan 18. Tracy Burton 19. Michelle Madon 20. Stacey Moriates	264 256 220 200 196 188 182 174 158 156 152 140 132 120 96 94 90 74 48	3. Lee Shelley 4. Robert Nieman 5. Paul Pesthy 6. Tim Glass 7. Holt Farley 8. Peter Schifrin 9. Robert Marx 10. Lewis Seigel 11. Charles Michaels 12. John Moreau 13. Robert Hurley 14. Robert Frenson 15. Robert Stull 16. T. Eckersdorff 17. W. Landers 18. William Gelnaw 19. Harvey Cain 20. Arnold Messing 21. James Melcher	24 23: 22: 20: 20: 18: 16: 14: 11: 11: 10: 9: 6: 5: 5: 5: 4:
2. Vincent Bradford 3. Joy Ellingson 4. Andres Metkus 5. Margo Miller 6. Caty Bilodeaux 7. Debra Waples 8. Sharon Monplaisir 9. Connie Handelman 10. Elaine Cheris 11. Anne Miller 12. Ilona Maskal 13. Tracy Hurley 14. Ruth Botengan 15. Hope Konecny 16. Jenette Starks-F. 17. Cathy McClellan 18. Tracy Burton 19. Michelle Madon 20. Stacey Moriates 21T. Sharon Everson	264 256 220 200 196 188 182 174 158 156 152 140 132 120 96 94 90 74 48 38	3. Lee Shelley 4. Robert Nieman 5. Paul Pesthy 6. Tim Glass 7. Holt Farley 8. Peter Schifrin 9. Robert Marx 10. Lewis Seigel 11. Charles Michaels 12. John Moreau 13. Robert Hurley 14. Robert Frenson 15. Robert Stull 16. T. Eckersdorff 17. W. Landers 18. William Gelnaw 19. Harvey Cain 20. Arnold Messing 21. James Melcher 22T. Paul Soter	24 23: 22: 20: 18: 16: 14: 11: 11: 10: 9: 6: 5: 5: 5: 4: 3:
2. Vincent Bradford 3. Joy Ellingson 4. Andres Metkus 5. Margo Miller 6. Caty Bilodeaux 7. Debra Waples 8. Sharon Monplaisir 9. Connie Handelman 10. Elaine Cheris 11. Anne Miller 12. Ilona Maskal 13. Tracy Hurley 14. Ruth Botengan 15. Hope Konecny 16. Jenette Starks-F. 17. Cathy McClellan 18. Tracy Burton 19. Michelle Madon 20. Stacey Moriates 21T. Sharon Everson 21T. Laurie Clark	264 256 220 200 196 188 182 174 158 156 152 140 132 120 96 94 90 74 48 38 38	3. Lee Shelley 4. Robert Nieman 5. Paul Pesthy 6. Tim Glass 7. Holt Farley 8. Peter Schifrin 9. Robert Marx 10. Lewis Seigel 11. Charles Michaels 12. John Moreau 13. Robert Hurley 14. Robert Frenson 15. Robert Stull 16. T. Eckersdorff 17. W. Landers 18. William Gelnaw 19. Harvey Cain 20. Arnold Messing 21. James Melcher 22T. Paul Soter 22T. D. Wells	24 23: 22: 20: 20: 18: 16: 14: 11: 11: 10: 9: 6: 5: 5: 5: 4:
2. Vincent Bradford 3. Joy Ellingson 4. Andres Metkus 5. Margo Miller 6. Caty Bilodeaux 7. Debra Waples 8. Sharon Monplaisir 9. Connie Handelman 10. Elaine Cheris 11. Anne Miller 12. Ilona Maskal 13. Tracy Hurley 14. Ruth Botengan 15. Hope Konecny 16. Jenette Starks-F. 17. Cathy McClellan 18. Tracy Burton 19. Michelle Madon 20. Stacey Moriates 21T. Sharon Everson	264 256 220 200 196 188 182 174 158 156 152 140 132 120 96 94 90 74 48 38	3. Lee Shelley 4. Robert Nieman 5. Paul Pesthy 6. Tim Glass 7. Holt Farley 8. Peter Schifrin 9. Robert Marx 10. Lewis Seigel 11. Charles Michaels 12. John Moreau 13. Robert Hurley 14. Robert Frenson 15. Robert Stull 16. T. Eckersdorff 17. W. Landers 18. William Gelnaw 19. Harvey Cain 20. Arnold Messing 21. James Melcher 22T. Paul Soter	24 23: 22: 20: 20: 18: 16: 11: 11: 10: 9: 6: 6: 5: 5: 5: 5: 4: 3: 3:

Maintenance of Electrical Equipment.

(reprinted from "Guide", National Assoc. of Girls and Women in Sports, May 1980)

PART III - EPEE

The epee does **not** utilize a fail-safe circuit. If a break occurs in the body cord or in a wire in the weapon, no one may know about it for quite a while during a bout. The epee, contrary to the foil, uses a **normally open** type of switch.

In the epee, there are two wires in the blade, each terminating inside the tip with a separate contact held in place by a plastic button. One style of tip has these two contacts in the form of a central contact with a concentric ring, but by far the commonest type is the side-by-side contact arrangement. (Figure 3)

The point (in the case of the concentric ring contact) will contain a springloaded brass rod which, when the tip is depressed, contacts the central contact (A), thus completing the circuit. (The second wire is in constant contact through the tip to the brass rod via the large tension spring.) By far the more common system however, is the side-by-side type of contact in which a single contact spring on the tip "shorts" (makes an electrical connection between) the two wire terminations (or contacts) (C) and (D) in Figure 3. Since the small contact spring must touch both the brass contacts, it is imperative that it be exactly centered and flat on the end (Figure 4). Unless the spring makes a firm contact against both brass terminations, the current cannot flow and no touch can be scored. This contact spring can usually be straightened out by carefully using your fingernails. If it is banged up beyond any hope of repair, replace it. The contact spring simply screws onto a threaded shaft on the tip. The spring screws on easily, but usually doesn't want to unscrew. When the time comes for replacement, it is often easier to simply pull the little spring off.

When adjusting this spring, which may need to be done often, test for travel at the same time. With a 0.5mm shim inserted

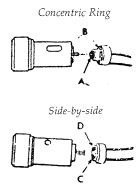


Figure .

between the flanged collar and the base (see rule 732), depress the tip. With the tip depressed, the contact spring should not quite touch the two brass contacts inside the tip. Whenever adjustment of the contact spring is needed, it can be shortened by screwing it farther onto the shaft or lengthened by unscrewing it slightly. When it doesn't want to unscrew, it can be stretched slightly. When stretching it, please observe the above precautions regarding straightness and flatness on the end.

To adjust the tension (large) spring, simply stretch it a small amount to increase its tension. Make sure that it remains straight as a slight curve will result in a "sticky" point. Never use heat to soften or weaken a spring. If you want to weaken spring tension, first try replacing the spring with a weaker one. Failing that, and as a last resort only, clip off a small amount (about 1/s of the length) of the spring at one end, and then replace it by putting the clipped end of the spring down in the barrel. If you have clipped off too much, and the spring is now too weak, simply stretch the spring a little.

Cleaning the tip is a neccessary and frequent part of maintenance. With the point removed from the barrel, sand the end of the contact rod or spring. Next, using your

jeweler's screwdriver, carefully scrape the central or side-by-side contacts (inside the barrel) until they appear shiny. In the case of the concentric-ring tip, sand both ends of the large tension spring.

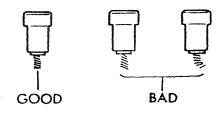


Figure 4

Keep the barrel tightly screwed onto the blade at all times. Check this frequently. Loose barrels will eventually cut through the insulation on the wires and will occasionally even break the wires. Keep the wire glued into the blade and make sure that there is not too much glue in the groove.

What was said in the foil section about guard connectors, assembly, and body cords applies for epee as well, the only change being that there are two wires attached to two contacts, (A) and (B), on the guard connector in addition to the grounded (C) socket.

"Don't wait until just before a competition to check your equipment."

A final word about weapon maintenance. Don't wait until just before a competition to check your equipment. Try to make frequent inspections and set up a regular maintenance schedule. This way you can avoid most emergencies and disasters.

SIGNALING APPARATUS AND REELS

This subject is one which cannot be prop-

erly covered in this article, and respectfully submit that in case at the central apparatus and reels, your neighborhood fencing technost cases, extreme skill and te pertise are required to repair a ment, and an untutored hand cat costly and extensive damage. Ish word of caution here. Let me standard technician is required television repairman. Get to a nearest fencing technician well advance if he is capable to do the

Many well-meaning armore willing to try to repair an appar have occasionally had to reasser which appear to have been work a hammer. Avoid this type of ps nician. Often he will not only of more problems but he may inde your equipment beyond repair.

A good technician can be weight in gold. Do not hesitate him. Often he may be able to gi information you need to repair ment yourself. In any case, he wigive you the best and most relia you can get.

A final suggestion: have your check out and service your centling system on a regular basis. will provide you inexpensive ar free operation. This preventative nance by a technician is most implore a major competition, and a general the end of the school year or fenci

The hints in this article should of your problems. Just remember prevention of problems is che frustrating and easier than dethem on the strip.



Chicagoland Open

Women's Foil (42 entries)

- 1. L. Girard, UW
- 2. M. Gillman, MFC
- 3 C Massiala FAM
- 4. T. Malmstrom, NU
- 5. C. Albertson.ND
- 6. G. Klutke, FAM
- 7. J. Lartigue, WSU
- 8. J. Farkas, GLFA

Men's Epee (31 entries)

- 1. C. Schneider, FAM
- 2. G. Masin, NYAC
- 3. J. Tivenius, ND
- 4. D. Rainsford, Cap.
- 5. G. Pecherek, IFC
- 6. R. Mellen. TSU
- 7. C. Funai, ND
- 8. R. Levine, IFC

Men's Sabre (22 entries)

- 1. I. Kroeten, MFC
- 2. B. Kogler, FAM
- 3. D. Markham, TOSA
- 4. A. Gillham, MFC
- 5. S. Williamson, ISU
- 6. N. Kessler, WSU

Women's Epee (13 entries)

- 1. V. Bradford, S. Tx.
- 2. E. Erdos, Kadar
- 3. N. Plotz, Iowa

Marathon Epee

Ft. Sam Houston, TX November 20-21, 1983

Saturday
(Men)

1. T. Glass 2. I.Moreau

M. Storm C. Michaels 3. M. Storm G. Losey 4. D. Wells T. Eckersd

Sunday

Overall

- 1. M. Storm, Penn.
- 2. J. Moreau, USMP
- 3. C. Michaels, USMI 4. D. Wells, Vevsey

Women

1. V. Bradford V Bradford 2. L. Goldthwaite L. Goldthwaite

Pentathlon Epee

Ft. Sam Houston, TX January 29-30, 1983

Saturday

Sunday

- (Men)
- 1. G. Masin 2. IM Chouinard 3. L. Shelley 4. R. Nieman
- IM Chouinard A. Cote I. Moreau P. Pesthy

Overall

- 1. JM Chouinard 2. J.Moreau,
- 3. R. Nieman 4. P. Pesthy

(Women)

- 1. V. Bradford S. Pierre 2. S. Pierre W. Norman
- 3. R. Haves R. Haves 4. L. Goldthwaite E. Turney

Overall

- . S. Pierre, USMP
- 2. R. Haves, USMP
- 3. W. Norman, GB
- 4. P. Hollar, USMP

Bluegrass Open

Lexington, Ky. April 9-10, 1983

Men's Epee

- 1. T. Hensley, LFC 2. J. Yarger, SWIF
- 3. R. Hensley, LFC

- Women's Epee 1. L. Felty, FCL 2. E. Caldwell, LFC
- 1. L. Felty 2. A. Grizzell

Men's Sabre

1. M. Szathmary, Knoxy, 2. T. Hensley, LFC

3. W. Bowman, LFC

Women's Sabre

6. C. Stagner, FCL

3. A. Grizzell, LFC

Men's Foil 1. J. Yarger

- Women's Foil 1. C. Moorman, Cinc.
- 2. B. Hoefer, Cinc. 2. T. Henslev 3. L. Felty, FCL
- 4. S. Kargl, SHA 5. A. Grizzel
- 3. V. Miller, Sw IF 4. W. Bowman 5. S. Scheff, LFC
- 6. T. Cravcroft, SHA

FENCING INSTRUCTOR WANTED

College age - PA co-ed camp. Write or call collect -Pocono Highland Camps 6528 Castor Ave. Philadelphia, PA 19149 (215) 533-1557

by John Lillback, our Australian Correspondent

It was Napoleon who cautioned about China, "Beware, the sleeping giant", and this could well be the watchword for the fencing world. Observers at the Pacific and Oceanic Games narrowed their eyes when they saw Chinese fencers, none of them young by Western standards, do their warm-ups and later fence on the strips.

We have already become used to the creeping domination of world industry by such countries as Japan, who put the British motorcycle makers out of work, handcuffed the Yank car manufacturer and obsoleted the German camera specialists and Swiss watchmaker, and then for seconds thwarted the colossi of the silicon computer chip. In company with the four dragons of Asia, Taiwan, South Korea, Singapore and Hong Kong, Japan has successfully made supply yards of most of the western world. However, they have never succeeded in dominating world sports, and more to point, overcoming the power of Europe in fencing. The sixth claw, China, is now gradually unfolding and testing the sharpness of its points.

The Chinese approach to fencing is similar to its approach to westernization. However, the ubiquitous Coca Cola bottle belies

"the flowing tranquility of Tai Chi is blended into awareness of Kung Fu"

the serious single-minded effort to learn more about fencing. The fencers you see are future coaches - no borrowed Russians, Poles or Yanks here. Detailed observations are made of training, technique, strategy and strip behaviour and then assiduously applied in intensive repetition. Like their famed acrobatic teams they practice, practice, and more practice, eight hours a day - smilingly and willingly. In a country where now only one child per fam-

ily is permitted, with severe pe fines for breaches of commi Chinese fencer endures situatio westerner would find intolerabl

The flowing tranquility of blended into awareness of Kung utilization of "KI" common to martial arts. The opposing fer into the 'zone' of flow of the

> "...hallmark of t Chinese fencer... has been the determ pressure of the atta and the quick parry-riposte...'

Chinese fencer, thus triggering which would be similar to an atta preparation. (Incidentally, this thing which I was teaching to my students prior to my leaving the was a practitioner of Aikido for so So far, the hallmark of the Chin to Australian eyes, has been the c and continuous pressure of the the quick parry-riposte that sm counter. This will be seen more a international meets, without the Italians, the arrogance of the Ru East Germans, or the cool deta the Swiss and Swedes.

Yes, beware of "the sleeping gi time to come you may have to co with a smiling fencer who wil much ceremony or sanctity, put y



HRY SPORTS

People who defend the unsportsmanlike antics of an athlete on a field or court as part of his/her "determination to win" have simply got their priorities mixed up. Athletic competition is designed to bring out the best that is in you, not the worst, and the best includes a decent appreciation of the efforts of your rivals, who are as much your comrades as your enemies.

Disputing calls, attacking umpires, and throwing tantrums on a field or court is unfair to one's opponents, denigrating to the game itself, and insulting to the spectators. It places the naked ego above everything else, and is in direct opposition to the whole spirit of sportsmanship. If every player did it, the whole sports world would degenerate to shambles.

Sports without sportsmanship is little more than a dirty business. But this ancient and honorable concept has partially vanished from modern athletics, where the doctrine that "winning is everything" has perverted and corrupted nearly every form of competition, amateur as well as profes-

sional. (The preceding words were from and article written by Sidney Harris, newspaper writer.)

Let's start a crusade to bring back true sportsmanship, sports. You, as an individual, can start today and encourage other sports participants to get "Sportsmanship Fever'! (from the "Interservice Sports Newsletter, Volume 1, No. 1, Jan. 1983).

Note from Michel Mamlouk, who sent in the above: "I think the enclosed is very appropriate for our sport."

Wedding Bells

Robert Marx and Suzanne Brown were married on 8 May in Portland, Oregon, surrounded by their many fencing friends. Bob's proud mother, Collen Olney, made mounds of Italian pasta for the occasion. Congratulations, Bob and Suzanne!

Fencing Camp In Santa Barbara

July 25-30, August 1-6 in Santa Barbara, Calif. All weapons and ages. Contact: Mark Berger, 1521 Laguna Street, #5, Santa Barbara, CA 93101. Telephone: 805-965-5431.

SPECTRUM . . . Actionwear

is working hard to develop the best fencing products at the best possible prices.

SPECTRUM . . . Actionwear

is now making jackets, pants, ½ jackets, economy & childrens knickers, underarm-protectors, and fencing bags.

SPECTRUM . . . Actionwear

will be coming out with a variety of new products by the end of the year . . . gloves, elbow pads, and the best fencing shoe ever . . .

SPECTRUM . . . Actionwear

products are available at . .

AMERICAN FENCERS SUPPLY CO 1180 FOLSOM STREET SAN FRANCISCO, CA 94103

BLADE FENCING EQUIPMENT 2067 BROADWAY (71-72) RM 54 NEW YORK, NY 10023

INTERNATIONAL SPORTING GOODS 9311 D KATY FRWY HOUSTON, TX 77024 SO. CALIF. FENCERS EQUIP. CO. 5335 SANTA MONICA BLVD. HOLLYWOOD, CA 90029

TRIPLETTE COMPETITION ARMS 1400 ARNETTE AVENUE DURHAM, NC 27707

ZIVKOVIC MODERN FENCING EQUIP. 77 ARNOLD ROAD WELLESLEY HILLS, MA 02181

ASK FOR SPECTRUM BY NAME ... SPE



SPORTS INJURIES

A CONSERVATIVE APPROPART II by Rob I

PREVENTION OF SPORTS INJURIES

Prevention of injuries should be one of your major goals and that of anyone responsible for your training. Fencers should realize that some injuries are unfortunately due to circumstance and are unforseeable and unavoidable accidents. This article concerns self-inflicted injuries that are due to lack of proper precaution, preparation, or execution of the sport.

Injuries can interrupt your training schedule and can be psychologically disruptive for a long time. Let's look at a program with a sensible, balanced approach to training that will minimize your chances for injury on the fencing strip. Such a program should include 1) a conditioning program; 2) warm-ups and cool down; 3) practice of properly executed technique; 4) safe officiating and use of safe equipment; 5) avoidance of mechanical and environmental problems.

Before we discuss some of the above topics in detail, you should consider undergoing a fitness check to determine the level of activity you can safely handle. Cardiovascular checks include blood tests for lipid triglyceride and cholesterol levels, physical exam of the heart, and blood pressure. A fitness assessment can also be performed for flexibility, strength, body composition (% of body fat), and aerobic capacity for cardiovasular endurance. With knowledge of your basic fitness level, the fencer can plan a program of goals that can be achieved with exercise, nutrition, and training.

Conditioning should be based on yearly goals with your fitness levels improving throughout the season. To be fit is to be able to stand the stress and demands of the activities of your sport. Conditioning improves your 1) strength, 2) endurance, 3) speed, and 4) flexibility and agility.

There are innumerable conditioning programs, many of which can be tailored to your needs. Any lengthy, serious pro-

gram of conditioning should be by your coach and/or your docto

The remarks below are to be coas general suggestions and so carefully checked out before yo upon your own program.

Muscle strength is acquired repetitious exercises against incr sistance. Weight training will muscle strength, speed, and er depending on the workout aptraining with weights should be supervised and monitored unleready have a good deal of experi this type of workout. You should the article on weight training by ler in this issue. For young fence tensity of lifting should be kept 15 reps with light resistance) training, i.e.: weight stations the large muscle groups will reduce any one location of the body. Wei ing for all fencers must concer balancing muscle groups. To body symmetrical, extra sets of re may be done on the fencer's nor side. Imbalanced muscles may c back pain and increase incistrains and cramps.

Endurance, both cardiovasc muscular, may be improved aerobic type of workout (running swimming, etc.). Continuous rur 40 minutes, three to five times a vondition muscles, tendons, li and the cardiovascular system maintain your target heart rate (wies with age and weight from arto 160 beats per minute) during the system of the system of

Speed may be developed by training. This is also well sui fencer's need for endurance. S fencers do interval work only and distance, but others should be that a base of endurance should veloped before attempting this.

val schedule may consist of repetitive speed runs of 220, 100, 50, 30, and 15 yards. The fencer may start from the en garde position, say "ready – fence" and fleche into the run, building up to 90-100% speed at the midpoint distance and slowly decreasing the speed until the end of the interval. Take your pulse; it should not exceed the target maximum; wait until it drops below 120 before the next interval. Try to run these intervals on a soft track or surface. For more details, read "Aerobics," by Kenneth Cooper and "Running," by Jim Fixx.

Speed work may be further developed by footwork interval training drills. The fencer, with or without a partner, may execute fast advances and retreats for 30 to 60 seconds with 30 second rest intervals. These one minute exercises may have one fencer with a weapon as the leader and the other fencer following and trying to avoid getting hit.

The above footwork drills, along with top speed practice of hand actions, will develop the fencer's fast nerve fibres and increase bouting speed. Sprinting in place for 5 seconds just before a bout will also excite the fast nerve fibres and increase bouting speed and performance.

Warmups slowly adjust the body to the increasing demands of bouting and competition. The fencer should first place the entire body through general stretching and flexibility exercises. Next, work on the specific muscle groups and areas vital to fencing. The warmup should increase flexibility and bring more blood supply to the muscles, ligaments, and tendons.

Stretching must not focus prolonged force on intolerant structures such as the intervertebral discs in your spine. It must focus on static (non-bouncing) stretching, progressive resistance exercises, and balancing stretches in all directions. The fencer should be lightly sweating at the end of the warmup and should not feel fatigued. (See the stretching program* in

the Jan/Feb, 1977 issue of AMERICAN FENCING.)

The **cool down** period is often forgotten, but slowly jogging in place and then stretching will help prevent tight muscles and waste product buildup.

The practice of **proper technique** should be learned from a qualified professional. Coaches must be sure to increase slowly the intensity of their lessons, with drills that start slowly and increase in speed. To avoid undue fatigue, alternate attack and defense drills, allowing the fencer to rest. Warmup and cool down drills should always precede and finish a lesson.

Remember that you know your body better than anyone else. When fatigued, you should back off schedule and allow the body to adjust to new stresses and training demands. If you push yourself too far, fast, or frequently, you will suffer overuse injuries: tendonitis, bursitis, stress fractures, shin splints, etc.

The following chart will describe some common errors in the **execution of technique**. Usually these errors are repeated many times over before an injury is caused.

Finally, the use of **safe equipment** is to the advantage of all athletes. Don't wait until the officials flatten your mask; change it yourself when you see the first signs of its weakening. **Mechanical problems** are easily avoided if you check the strip before fencing: is the reel in your way? Is the strip too loose? Are there holes or rips to be avoided? Is the table too close to the fencers? Get the problem fixed before you continue.

Environmental problems of high altitude and overheating, with dehydration, are complicated issues and cannot be covered adequately in this article. In brief, a normal water intake is about eight glasses per day. Always drink before you feel thirst and try to drink one cup per bout or 200-300 ml. per 15 minutes of strenuous activity. Vegetable juices help to store up and replenish electrolytes in an easily digestable form.

The next article will cover rehabilitation techniques for injuries.

Chart of Possible Injuries Due to Errors of Techr

ACTION	BODY POSITION	POSSIBLE INJURY
En Garde	Body weight too far forward on front leg (Front knee leans past toes).	Muscle strains (quads, groir Scoliosis (curvature of spine). H lems. Low back imbalances.
	Head tilted to one side.	Imbalance of cervical (neck) musc Rotation of cervical vertebrae v nerve problems. Subluxation (malposition of bones
	Tight high shoulders	Fatigue Development of pain points in shoger points.
Advance	Front foot turns in (due to weak external rotators) or	Rotational stress to ankle knee lig. Wear to cartilage. Patellar (knee cap) pain. Subluxation of femur and tibia (I position).
	Front knee turns in (due to tight adductors or weak external thigh muscles)	See above. Groin muscle strains Chronoromalia of patella
	Exagerated curve of low back	Poor balance with possibility of in
	Buttocks not under trunk (due to subluxation of hips, weak abdominals, tight hip flexors)	Low back pain and stress.
Retreat	Body weight on back leg with feet too close together	Falls with ankles sprain. Hip trauma with subluxation : sequent sciatica
Lunge	Front foot shoots pas the 90° position with $k_{\rm tice}$ over extended	Hamstring strains Stress to knee ligaments Subluxation of foot and ankle
	Back knee hits strip or remains bent at end of lunge	Damage to patella, cartilage and knee
	Rear arm swings behind you	Rotational stress and strain to low
	Elbow lifts out and away from body with extension of weapon	Tendonitis of elbow and shoulder
Return en garde	Body weight mostly on front leg	Strain of quads, groin, adductors back.
Corps-a-corps with force or fleche	Varied (due to poor balance).	Whiplash of neck muscle, ligameni Bruises, contusions.

WHY I LIKE FENCING

by Brad Dowling (13 years old)

Fencing is a competitive sport. When you are fencing, you are the only one out there, the other person is just an opponent. Fencing is very individual; if you lose, you have no one to blame but yourself, but if you win the glory is all yours.

Fencing is like a physical game of chose It

challenges your mind as well as and reflexes.

Most fencers are good sports plain nice people. No fencer woul to teach another fencer something everyone has room for improven

Fencing does not discriminate size or sex. Quick reflexes, concerned and endurance are more importubly size of strength. And that's wifencing

Editor's note: If there is enough demand for it, we intend to reprint parts of this program, originally prepared in 1976 by Jack Keane and Dr. Marius Valsamis.

WHY I LIKE FENCING

by John Knoll (14 years old)

The only sport I used to participate in was baseball until my friend asked me to take fencing lessons. My first reaction was that fencing was dangerous. I said maybe later. About six months later, I accepted. When I got there, I was totally confused. I put on what I called a helmet and held what I thought at the time was just a simple metal rod with a guard on it.

I was wrong.

Within six months I found myself at the Junior Olympics. I survived through that. I learned a lot in that six months. At the Junior Olympics I learned a lot about fixing electrical weapons. Those are some of the reasons I like fencing. The experience with the weapons is really good to have.

I think sabre is the most fun because it's very free. Epee is my second favorite weapon.

It's also helped me with Dungeons and Dragons. Now I know that some of the feats that people put their characters

through are impossible.

It is a very good exercise also. It strengthens your legs especially. It helps you develop better hand-eye coordination. It's a fast action sport.

I really enjoy it.

COACHES CLINIC

An International Coaches' Clinic and Summer Camp will be held August 6 through 12 at Montclair State University in Montclair, N.J. For details, contact Stan Bardakh, 2067 Broadway, New York, N.Y. 10023 or phone (212) 496-8255.

Fencing In Historic Marblehead

From July 6th to August 31st on Wednesday evenings from 7:30 to 10:30 PM at the home of Aaron Bell, 52 Pickwick Road, Marblehead, Mass. No fee and all are welcome. Telephone: 617-631-0180.

RENAISSANCE LED. Fencing Equipment

N77 W7287 Oak Street • P.O. Box 2336 • Cedarburg, WI 53012

THIS ENTITLES BEARER TO AN ADDITIONAL 10% DISCOUNT ON ANY ORDER PLACED BEFORE

August 31, 1983

(Excluding Reels, Machines and Specials)

MASTER CARD, VISA AND C.O.D. ORDERS ARE ACCEPTED BY TELEPHONE

Telephone: (414) 377-6437

WEIGHT TRAINING

A REVEIW OF SOME RECOMMENDATIONS...

Prepared by Ron Miller for the use at Junior Olympic Training Camp in Squaw Valley, Calif.

Empasis on the development of endurance as well as speed and power is desirable in general weight training programs for fencing. The following programs are recommended:

- 1) a. Moderate number of repetitions (12-17)
 - b. Higher number of sets (3-5)
 - c. Moderate weight, 1/2 to 2/3 maximum load
 - d. Moderate speed
- 2) a. High number of repetetions (18-30)
 - b. Moderate number of sets (2-4)
 - c. Lighter weight, less than 1/2 maximum load
 - d. Faster speed

If more strength is needed, for example in the legs, the training program would need to be as follows:

- 1) a. Fewer repetitions (5-12)
 - b. Fewer sets (1-3)
 - c. Higher weight, 2/3 or more of maximum load
 - d. Slow to moderate speed

Other points to remember:

- 1) Breathe, don't hold your breath.
- 2) To determine your maximum load, use trial and error to find the highest weight with which you can do only one repetition.
- 3) Speed does no good if you cheat: use correct technique on all exercises.
- 4) A set is a uniform group of repetitions.
- 5) A good method of determining what weight you should use is as follows:
- a. Select a program (examples above).
- Using trial and error, select a weight in the correct range for your program.
- c. If you cannot finish any of the sets. the weight is too high. Re-

- duce the weight until th is just barely possible.
- d. If the last set is too crease the weight until barely possible to finish repetition. (This increase done the next time you not the same day).
- e. Once your correct weight lished, begin attempting repetitions as possible in set. When you do more limit, add approximately each additional repetition the limit for arm exercises proxamately 10 lbs. for cises.
- 6) Rest is important, DON'T day; every other day is govelopment, and two or the aweek are adequate from tenance.
- Don't use free weights v spotter, safety is important!
- It is important to do some and other warm up exercis lifting and even more imp run a moderate to long dist you lift.
- 9) You are going to be sore a start if you are doing a gothe program you select. You learn to deal with the new a give it time to adjust. Do workout just because you Adequate stetching before, ning after your workout a minimizing the soreness.
- 10) Weight exercises do not subother forms of conditioning a part of a well rounded pro
- 11) Remember that when you hat the development stage (6 to you can maintain your progfewer workouts. You should workingout even in off seasc substitute calisthenics and reercises using your body weight

by Rudy Volkmann

How accurate is your offensive hand-really? "Not bad," you might say;" I usually hit what I'm aiming at." But is it your hand that is accurate? or are you spending precious concentration effort guiding your weapon--making mid-course corrections in the process?

Ideally, a fencer should have nearly all the concentration focused on the defender's motions in the last microseconds of an attack--and many fencers (not just beginners either) fail to land otherwise excellent offensive moves because they are busily watching the progress of their own weapon when they should be sensitive to the defense instead.

John Myrden suggested a variation of the following "hand independence" drill to me several years ago; this is just an updated and simplified version of the same. It seems that some of the old gunslingers were keenly aware of this tendency to follow one's own motions for purposes of correction rather than the concentration on the opponent. To develop a truly independent gun hand they often practiced with their chins on a board, or with their guns under a shelf, or in some position which shielded their gun from their own vision in some fashion. The same principle can be applied to sword play.

Take a target on the wall (or hanging in the doorway, etc.), and light it in such a way as to exclude light from the rest of the room. An example would be to bring one of those little "high intensity" lights close to the wall on which the target is hanging so that the light shines only on the target. Any lighting arrangement that shines only in one direction will do--the idea is that the target must be visible while you '(your arm, your weapon) are not. Turn out the rest of the lights in the room.

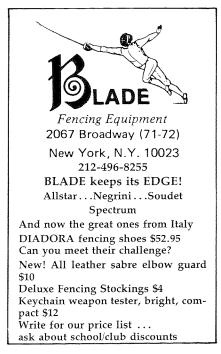
Start at simple extension distance--move on to advance distance, and finally to lunge/fleche distances. Once you become proficient at that, come back to extension distance and practice angulated attacks,

ripostes from the various parries, those little arm/wrist "flicks" often used in combination with a quick retreat to execute a stop out of time while taking distance to avoid the attack.

Move the target around on the wall so that you are not simply developing a "muscle memory" sensitivity for a particular point in space. A moving ball, of course, is harder to hit than a stationary target.

A few weeks of these drills can do amazing things for your self-confidence; and keep your mind free to concentrate on your opponent at the instant that you need that concentration most.







TECHNICAL TALLACE

- 3

Two recent major collegiate championships have given me a sharp reminder of the sort of problem that can develop, even innocently, with a fencer having the lame jacket grounded. At both events, which took place about a thousand miles apart, three cases of trouble appeared at first as though they could have been caused by the fencers who were being hit. That would have meant that they were being naughty and at least pulling the blade or guard back onto the lame, if not even doing something more dishonorable. But nothing of the sort was happening. All concerned, including the invulnerable ones, were throughly mystified.

It could have been that the fencers being touched were perspiring up a storm and thus shorting out through the guard. But that wasn't happening either. Only one of them was even a bit moist, in fact. It could have been in the reel. In fact, as it turned out, it was, but not as you might at first think.

What was happening? Bear this possibility in mind, if you're fencing or directing foil and one of the competitors doesn't get hit at all, according to the machine, on a clean touch to the lame. (If the machine goes off-target in such a case, that's a different problem. What we're talking about here is the no-reaction — no indication at all.)

Begin by taking a look at the way the fencer is hooked up to the reel wire. If there should happen to be a short circuit developed inside the connector, between the "C"-ground line and any part of the metal frame of the connector, that grounded condition is pretty likely to be present on the metal clip that is going to be attached to the fencer. And if that clip is connected to the fencer by a metal ring, held to the lame jacket by a loop of lame cloth, the whole target will be perfectly grounded out.

Curing all these cases, at least ily, called only for moving the clip the lame and onto the trousers, jacket. A final cure, of course, of disassembly and reassembly of reel-end connector, to clear up the connection.

The Famous Yellow Light

Now this problem is the sor famous "yellow lights" were it vised to show up and help cure. It say, three different scoring mat volved in these incidents — al models and of varying age — wer of such advanced niceities as ye indicators. Nevertheless, these



Since 1958

Quality school for progressive fencers and co



7127 Brecksville Road Independence, Ohio 441.

along with their yellow-lamp-less brethen (and that's 99%-plus of the machines in use in the USFA and our schools and colleges), will be in service for many years to come.

Only a few of what I call the mark-1 and mark-2 yellow lamp models are used in this country. Of these, the earlier versions just flash yellow to indicate very brief grounding contacts; some of them lock on for longer contacts, but that's all they show. The later versions flash for all contacts, and, in addition, lock on and the machine buzzes when an otherwise valid touch has been interfered with by a grounded condition. That, under the latest FIE rules, is to be regarded as the equivalent of a red or green light and adjusted accordingly, if it has a right-of-way.


Now comes the latest version down the pike. A couple of years ago, the FIE Congress voted an approval, as an alternative approach, to a machine that would have vellow lamps - but only to indicate potential trouble. With this model, if a grounded condition exists, and the lame jacket is

touched, the result will be a red or green light anyway. Thus trying to ground out a touch deliberately is no longer possible. Of course, there's a little price to be paid: if the touch lands on the metal of the guard or blade, that's part of the target now, in these

The yellow lamps are obviously going to be helpful to warn of breakdowns in the equipment (as in a reel, for example) that might leave an innocent fencer with a valid hit being registered on his guard, when the guard is way out in front where it belongs. There's also the maddening possibility with this approach that such a reel failure might make the strip itself part of somebody's valid target.

The interesting thing here is that the Russians VISTI machines to be used for the 1984 Olympic Games are apparently going to be of this new "valid-hit-through-a-ground" type, according to the latest I've heard. What their particular characteristics will be, it will be fun to observe.

IFA Foil Team champions, (l. to r.) Paul Schmit, Michael Chin, Mtre. Michael Sabastiani (holding "Little Iron Man" trophy), Donald Steinberg, Douglas Ling.



NORTHWEST INTERCOLLEGIATE **CHAMPIONSHIPS**

Clark College, Vancouver, WA Feb. 27, 1983

Men's Foil Women's Foil

- 1. M. Muntzel, L&C 2. T. Lebenzon, PSU
- 3. T. Cassidy, UO Men's Foil Team
- 1. Univ. Of Oregon
- 2. Lewis & Clark 3. Reed College
- 1. T. Ahlers, Clats.
- 2. L. Botehlo, UO
- 3. H. Dedmon, UO Women's Foil Team
- 1. Univ. of Oregon 2. Clark College
- 3. Mt. Hood C.C.

COLLEGIATE OPEN ANNOUNCED

The U.S. Fencing Coaches Association has announced the inauguration of an annual Collegiate Open Tournament to be held January 13-15, 1984 at the University of Illinois at Chicago Circle, Chicago. Both indivdual and team events will be held in men and women's foil, men's epee and sabre. Entry is open to currently enrolled full time undergraduate students in a U.S. college,

university, or junior college, four per weapon per scho events will be by an FIE mi pools and a direct elimina pechage leading to a direct el of 8. The top 16 teams (3 fend will be seeded into a direct of ble. F.I.E. rules will be follow the 5-touch bouts will be 4 r George Mason (left) vs. Robert A tathlon Open, January, 1983. (Phoi





- ·24 hour shipping on all order
- ·PRIEUR equipment in stock
- ·Lowest prices in U.S.
- ·Monthly specials

Special highest quality Italian made lastex uniforms. reg. \$114.57; special \$85.00. Negrini sabre foil gloves' white leather, well padded, only \$14.95.

call collect call collect Box 130 (919) 688-9240 Durham, N.C.,

